IT-SERVICES
Support Center



MAC OS & APPLE MAIL

Setting up Email Classic



Before setting up, please check in the Controlpanel which email account you have (MS Exchange, Office365, IMAP). This ensures that these instructions can be applied to your account: **controlpanel.wu.ac.at** > My email > Email info

Learn more about all options to access your WU email on the WU website https:/short.wu.ac.at/email-classic.

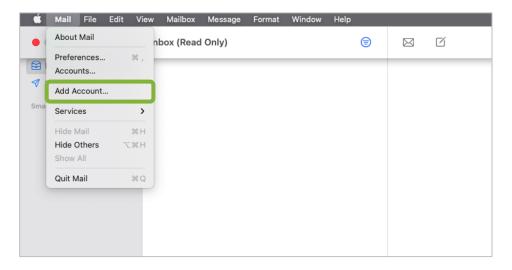


Classic email (IMAP) is used by WU staff and students. The email addresses follow the scheme **username@wu.ac.at**. You can find your WU username and email address in the **Controlpanel**:

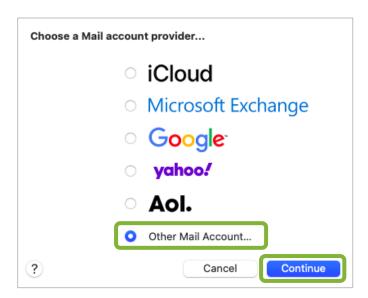
- Your WU username: Controlpanel > My Account > Account information
- Your email address: Controlpanel > My email > Email info

Setting up your Email "Classic" account with Apple Mail

Please start the email application and click on Add Account.



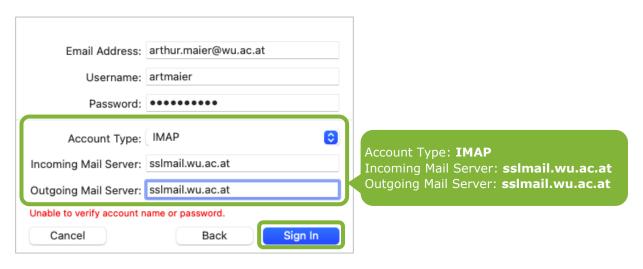
Select Other Mail Account and click Continue.



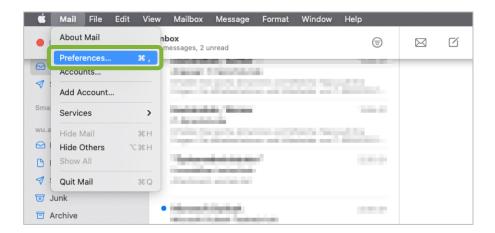
Enter your *WU email address* and your *WU account password*. Click on *Sign In*.



Enter the data for the mail server and click Sign In.

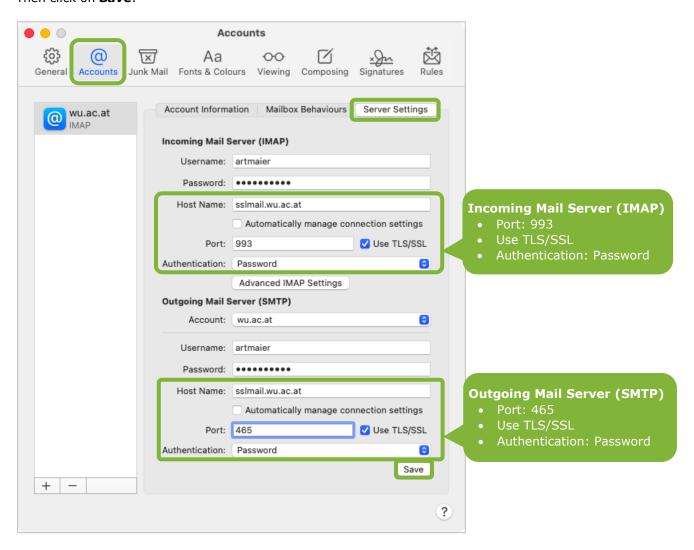


The email account is now created and needs to be configured manually. Select in the menu **Mail** > **Preferences**.



Please select **Accounts** > **Server Settings**.

Specify the ports and encryption methods for incoming and outgoing mail servers. Then click on ${\it Save}$.



The account has been created

Feedback and Support

The **IT Support Center** at the Vienna University of Economics and Business is the first point of contact for WU faculty, staff, and students in all IT-related matters. We are available to provide additional help and are also interested in your feedback on these instructions.

Hotline	+43 1 313 36 - 3000
Email	hotline@wu.ac.at
Availability	short.wu.ac.at/it-support-hours
Website	www.wu.ac.at/en/it/support

